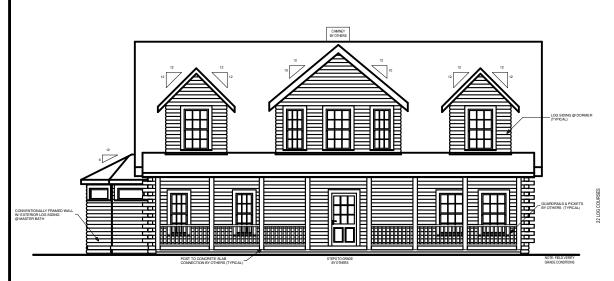


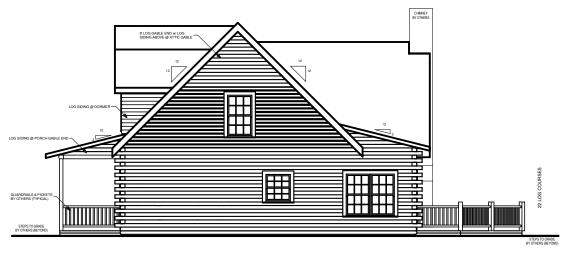
SOUTHLAND LOG HOMES

America's Favorite Log Home™

BENTON



FRONT ELEVATION



RIGHT ELEVATION

SQUARE FOOTAGE		
HEATED AREAS:		
FIRST FLOOR	1895	Sq. Ft.
SECOND FLOOR	1174	Sq. Ft.
TOTAL HEATED	3069	Sq. Ft.
UNHEATED AREAS:		
PORCH(ES)	466	Sq. Ft.
STORAGE	186	Sq. Ft.
TOTAL UNHEATED	652	Sq. Ft.
TOTAL UNDER ROOF	3721	Sq. Ft.



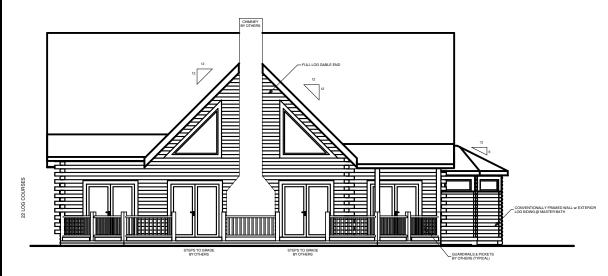
BENTON

Next Steps

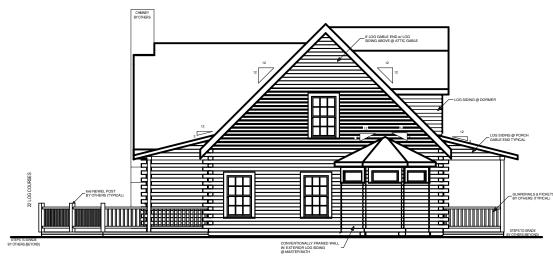
- 1. Note any changes you would like to make to plan.
- 2. Contact Us to answer any questions:
 - a. Visit any Southland Model Log Home location
 - b. Call us at 800-641-4754
 - c. Email your plan to us at: webplans@southlandloghomes.com



© SOUTHLAND LOG HOMES LLC



REAR ELEVATION



SQUARE FOOTAGE		_
HEATED AREAS:		
FIRST FLOOR	1895	Sq. Ft.
SECOND FLOOR	1174	Sq. Ft.
TOTAL HEATED	3069	Sq. Ft.
UNHEATED AREAS:		
PORCH(ES)	466	Sq. Ft.
STORAGE	186	Sq. Ft.
TOTAL UNHEATED	652	Sq. Ft.
TOTAL UNDER ROOF	3721	Sq. Ft.



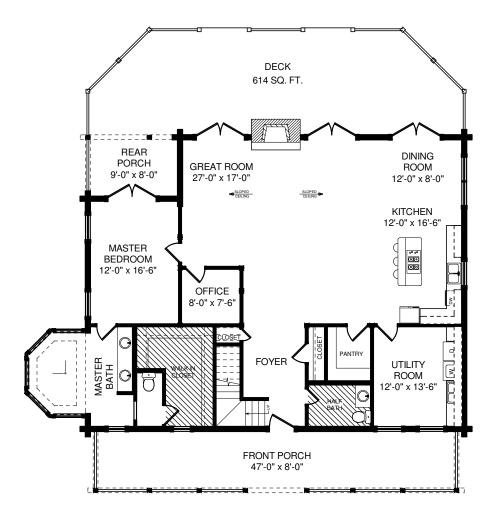
BENTON

LEFT ELEVATION

Next Steps

- 1. Note any changes you would like to make to plan.
- 2. Contact Us to answer any questions:
 - a. Visit any Southland Model Log Home location
 - b. Call us at 800-641-4754
 - c. Email your plan to us at: webplans@southlandloghomes.com





FIRST FLOOR PLAN

SQUARE FOOTAGE		
HEATED AREAS:		
FIRST FLOOR	1895	Sq. Ft.
SECOND FLOOR	1174	Sq. Ft.
TOTAL HEATED	3069	Sq. Ft.
UNHEATED AREAS:		
PORCH(ES)	466	Sq. Ft.
STORAGE	186	Sq. Ft.
TOTAL UNHEATED	652	Sq. Ft.
TOTAL UNDER ROOF	3721	Sq. Ft.

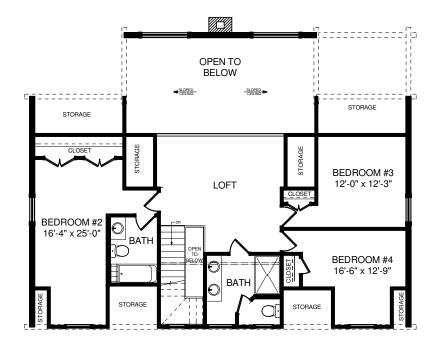


BENTON

Next Steps

- 1. Note any changes you would like to make to plan.
- 2. Contact Us to answer any questions:
 - a. Visit any Southland Model Log Home location
 - b. Call us at 800-641-4754
 - c. Email your plan to us at: webplans@southlandloghomes.com





SECOND FLOOR PLAN

SQUARE FOOTAGE		
HEATED AREAS:		
FIRST FLOOR	1895	Sq. Ft.
SECOND FLOOR	1174	Sq. Ft.
TOTAL HEATED	3069	Sq. Ft.
UNHEATED AREAS:		
PORCH(ES)	466	Sq. Ft.
STORAGE	186	Sq. Ft.
TOTAL UNHEATED	652	Sq. Ft.
TOTAL UNDER ROOF	3721	Sq. Ft.



BENTON

Next Steps

- 1. Note any changes you would like to make to plan.
- 2. Contact Us to answer any questions:
 - a. Visit any Southland Model Log Home location
 - b. Call us at 800-641-4754
 - c. Email your plan to us at: webplans@southlandloghomes.com

